WILLOWDALE ESTATE

24 Asbury Street, Topsfield, Massachusetts 01983 www.willowdaleestate.com | 978.887.8211



WILLOWDALE ESTATE

TOPSFIELD, MASSACHUSETTS

with the

Willowdale Estate, a Bramble Hospitality property, is Boston's most inspiring backdrop for hosting an unforgettable event—from a weekday company outing to an elegant, milestone celebration. Guests will enjoy complete privacy of our historic 1902 Arts and Crafts fieldstone mansion, lavish grounds, and whimsical gardens.





Modern Amenities in a


HISTORICAL SETTING

We take pride in the authentic craftsmanship demonstrated throughout our estate. Laden with inspiration from the Medieval Period as well as the Arts and Crafts-style, Willowdale Estate is an architecturally unique, warm, and welcoming home.

Our mansion features many original details, including the red slate roof, leaded stained glass windows, stone fireplaces, images of Knights, Kings and Queens, and intricate wood moldings.















CAREFULLY CRAFTED

and Catered Occasions

In the highest traditions of understated, yet impeccable hospitality, every detail is taken into account by our career professionals who pride themselves on flawless execution of each and every event.

Our Executive Chef leads an expert culinary team, expressing the rich history and character of the estate through flavorful menus including fresh fruit, vegetables, line-caught fish, and local poultry and beef. Ease your mind with one of our refined yet approachable menus, or work with our team to design your own.









EVENT OFFERINGS

(suggested but not limited to)

MEETINGS

Annual Kickoffs

Quarterly Meetings

Executive Think Tanks

Product Launches

Team Retreats

Award Banquets

Meetings

Breakfast and Lunch

SUMMER OUTINGS

Team Building

Backyard BBQ

Hiking

and Grill

Client Appreciation Events

Lawn Games

New England Clambake

Ipswich River Canoeing or Kayaking

Local Craft Beer Tasting

Family Reunions

Fundraisers

CELEBRATIONS & RECOGNITIONS

Holidays

Milestone Birthdays

Baby/Bridal Showers

Graduations

Anniversaries

Retirements

Memorials












GREAT ROOM

The Great Room at Willowdale Estate features cathedral ceilings with exposed beams, an ornate orchestra balcony, an etched stone fireplace, and large-scale builtin shelving. The open floor plan is perfect for a variety of event layouts and can be used with the adjacent Dining Room or Conservatory.

SQUARE FEET	JARE FEET DIMENSIONS			
690 SF	23' X 30'	FIRST FLOOR		
U-SHAPE	CONFERENCE	THEATER		
31 GUESTS	64 GUESTS	90 GUESTS		
CLASSROOM	HOLLOW SQUARE	BANQUET		
50 GUESTS	42 GUESTS	48 GUESTS		



GRAPHIC AACCENT, OPPOSITE: ANNMARIE SWIFT PHOTOGRAF









CONSERVATORY

The Conservatory features a panoramic view of the property and ample natural light. Two walls of oversized windows face out towards our forested surroundings, and a symmetrical skylight ceiling make this room ideal for daytime events and meetings year-round. The warm tiled flooring and exposed fieldstone in this room also pay homage to our historic background, while retaining all of the comforts of a modern

event space.

SQUARE FEET	DIMENSIONS	LOCATION		
756 SF	27' X 28'	FIRST FLOOR		
U-SHAPE	CONFERENCE	THEATER		
31 GUESTS	48 GUESTS	98 GUESTS		
CLASSROOM	HOLLOW SQUARE	BANQUET		
40 GUESTS	42 GUESTS	56 GUESTS		









DINING ROOM

The Dining Room is full of artistic details and handcrafted elements. The black and white floor pattern, vaulted ceilings with exposed beams, and easy access to our kitchen and restrooms make this room an ideal location for a private lunch or meeting. Details in this room include an ornate Italian Marble Fireplace with imported Delft tiles and beautiful windows with etched glass. Not only does this room have a beautiful view of the Garden Courtyard, but it also provides direct access to the Tent and Gardens, which are often used in conjunction with events in our estate.

SQUARE FEET	DIMENSIONS	LOCATION			
578 SF	13' X 34'	FIRST FLOOR			
U-SHAPE	CONFERENCE	THEATER			
26 GUESTS	32 GUESTS	56 GUESTS			
CLASSROOM	HOLLOW SQUARE	BANQUET			
40 GUESTS	36 GUESTS	32 GUESTS			









Our historic property defines understated elegance as an authentic country manor designed to stir imaginations and inspire conversations.













NORTH WING

The Parlor at Willowdale Estate is adjacent to the main hallway, and leads into the North Wing and Library. Pocket doors with beautiful woodwork and a handcrafted door with stained glass can be closed to create a private space. This room can also be used with the rest of the North Wing and Library for larger events.

SQUARE FEET 342 sf	DIMENSIONS 18' X 19'	LOCATION		
U-SHAPE	CONFERENCE	THEATER		
20 guests	24 GUESTS	40 GUESTS		
CLASSROOM	HOLLOW SQUARE	BANQUET		
16 GUESTS	24 GUESTS	32 guests		








LIBRARY

Decorative, handcrafted double doors lead into the Library at Willowdale Estate from the North Wing of the house. This cozy room has a beautiful view of our Garden Courtyard and doors that lead out to the Pergola and Tent. This is the perfect room for intimate meetings, dinners, collaboration, or relaxation!

SQUARE FEET	ARE FEET DIMENSIONS			
324 SF	18' X 18'	FIRST FLOOR		
U-SHAPE	CONFERENCE	THEATER		
17 GUESTS	24 GUESTS	32 GUESTS		
CLASSROOM	HOLLOW SQUARE	BANQUET		
14 GUESTS	22 GUESTS	18 GUESTS		








THE SUITES

Three hospitality suites are located on the second floor of Willowdale Estate. Each room has plenty of comfortable seating and convenient en suite bathrooms. They also offer a private location for preparation, meetings, or break-out space with views of the surrounding forest, gardens, and courtyard.

WEDDING SUITE (top right)

SQUARE FEET	Dimensions	u-shape	CONFERENCE	THEATER	CLASSROOM	HOLLOW SQ	BANQUET
323 SF	19' X 17'	N/A	22	40	24	28	32
PALMER	LOUNGE	(top left	•)				
SQUARE FEET	DIMENSIONS	U-SHAPE	CONFERENCE	THEATER	CLASSROOM	HOLLOW SQ	BANQUET
370 SF	18' X 15'	22	12	28	8	N/A	16
EQUESTRIAN LOUNGE (bottom left)							

SQUARE FEET	DIMENSIONS	U-SHAPE	CONFERENCE	THEATER	CLASSROOM	HOLLOW SQ	BANQUET
234 SF	13' X 18'	16	20	27	10	22	20







TENT & COURTYARD

Our custom, handcrafted Sperry tent features a breathable canvas fabric, spruce center poles with globe lanterns, beaded lights around the perimeter of the tent for lighting, clear floor-length tent sides, heaters and fans, smooth concrete flooring, and electrical outlets. The tent is connected to the Estate with a custom framed tented walkway, which leads into the Dining Room and also opens into the Garden Courtyard. Our 40'x 40' Garden Courtyard is surrounded by three exterior fieldstone walls and features a vast variety of flowering plants and trees, as well as multiple access points to the mansion and tent.

SQUARE FEET 3,200 SF

DIMENSIONS 80' X 40' CAPACITY 240 GUESTS

layouts are subject to event needs

FIRST FLOOR

1. LIBRARY (18'X18')

Decorative handcrafted double doors lead into the Library. This cozy room has a beautiful view of our Garden Courtyard and doors that lead out to the Pergola and Tent.

2. PARLOR (18'X19')

This space features pocket doors with beautiful woodwork and a handcrafted door with stained glass that leads to the main hallway of the house.

3. SPERRY TENT (80'X40')

Features a breathable canvas fabric, spruce center poles, six globe lanterns and beaded lights around the perimeter of the tent for lighting, clear floor-length tent sides, heaters and fans, smooth concrete flooring and electrical outlets. 4. GARDEN COURTYARD $(40'\times40')$ This space is surrounded by three exterior fieldstone walls and features a vast variety of flowering plants and trees.

5. DINING ROOM (13'X34')

Full of artistic detail and handcrafted elements; such as a black and white floor pattern and vaulted ceilings with exposed beams.

6. GREAT ROOM (23'X30')

Features a cathedral ceiling with exposed beams, ornate balcony, etched stone fireplace and large scale built-in shelving.

7. CONSERVATORY (27'X28')

Features a panoramic view of the property, ample natural light, two walls of oversized windows facing out towards our forested surroundings, and a symmetrical skylight ceiling.



SECOND FLOOR

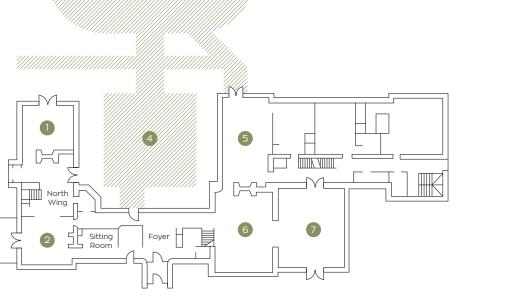
Three hospitality suites are located upstairs, each with plenty of comfortable seating and convenient en suite bathrooms. Guests will enjoy the decorative tile, rich textiles, and built-in cabinetry of these rooms.

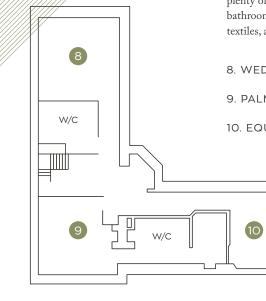
8. WEDDING SUITE (19'X17')

9. PALMER LOUNGE (18'X15')

W/C

10. EQUESTRIAN LOUNGE (13'X18')





Social & Corporate Event

FEATURES

Our event packages will provide you with the location, equipment and services necessary for a wonderful experience from start to finish. We are proud to offer the following capabilities for your next event:



RESTAURANT QUALITY CATERING



FULL SERVICE BAR PROGRAM



EVENT



PLACE SETTINGS, TABLES, CHAIRS & LINENS With options to customize



AV EQUIPMENT Coordination and setup of AV or presentation equipment



EVENT ENHANCEMENTS Lawn games, design packages, fire pits and more

